CURRENT ACCOUNT AT WIPO: PAYING IN WIPO PAY

Hey there! Welcome to our tutorial.

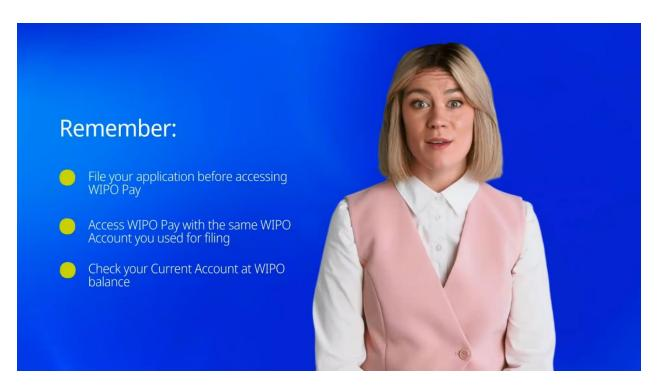
In this video you will learn how to pay with a Current Account at WIPO in WIPO Pay.

WIPO Pay is WIPO's payment application. With WIPO Pay you can pay using your Current Account at WIPO for PCT, eHague, eLisbon, and Domain Name Disputes fees.

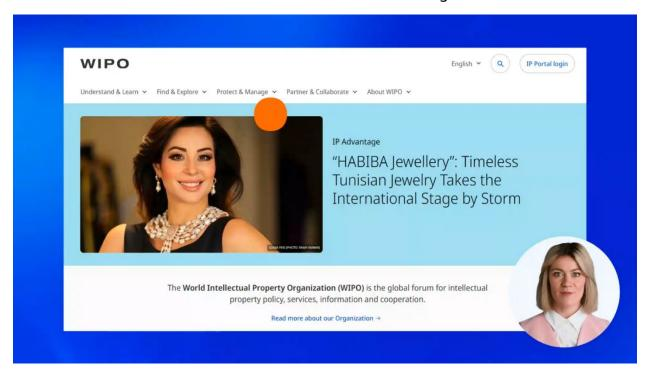


Remember to file your application prior to accessing WIPO Pay and to access WIPO Pay always with the same WIPO Account that you used for the filing.

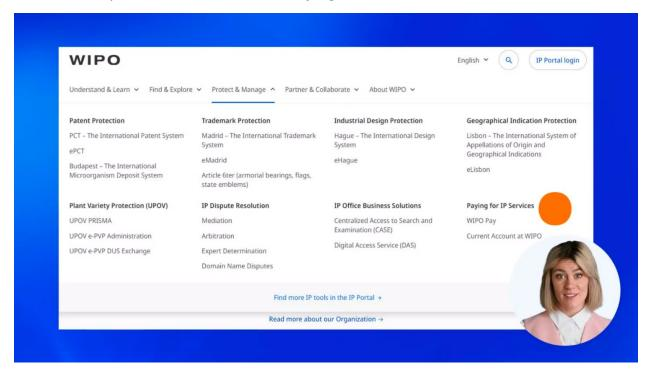
Before authorizing any payments with a Current Account at WIPO, please make sure that your Current Account has sufficient funds to make the payment.



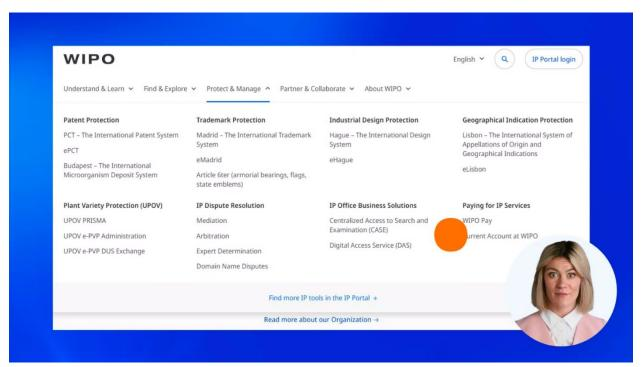
Let's make a payment with a Current Account at WIPO right now! Go to WIPO's official website and click on "Protect and Manage".



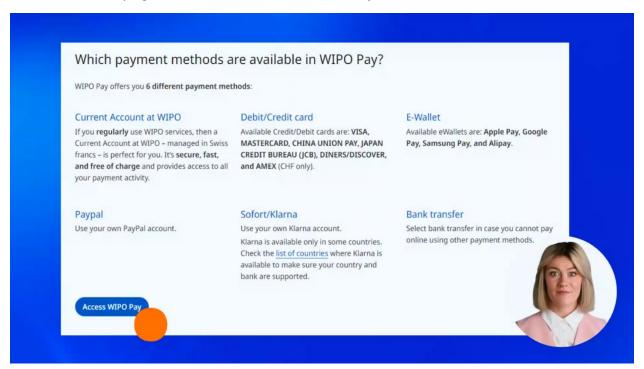
A menu will open. Find the menu title "Paying for IP Services".



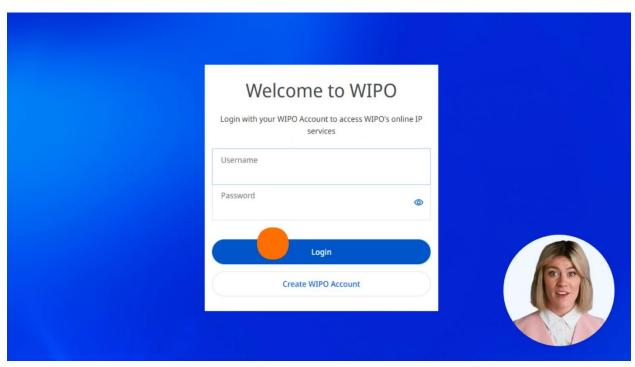
Click on "WIPO Pay".



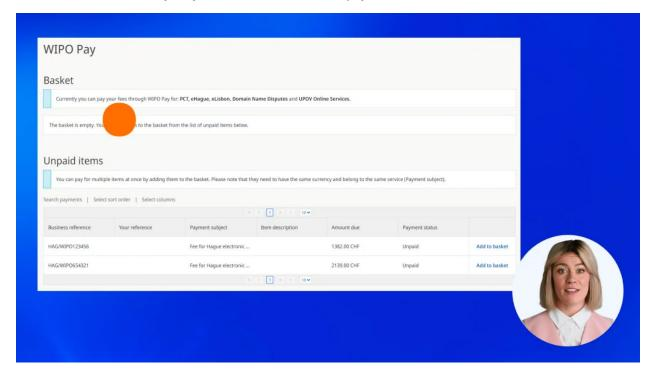
Scroll down the page and click on "Access WIPO Pay".



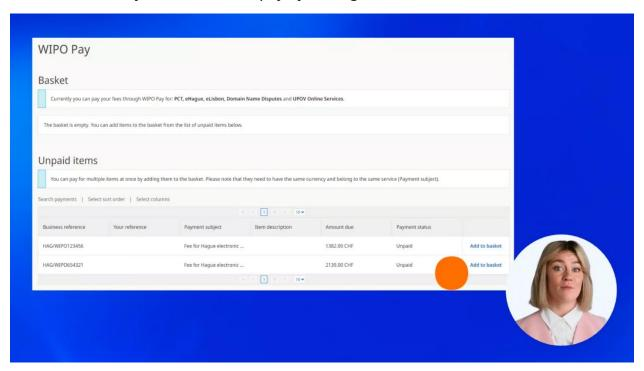
You will be asked to log in to your WIPO Account first.



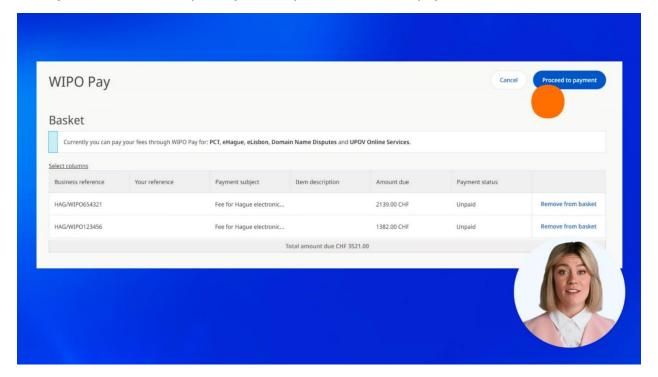
Once inside WIPO Pay, if your basket is still empty,



choose the items you would like to pay by adding them to the basket.

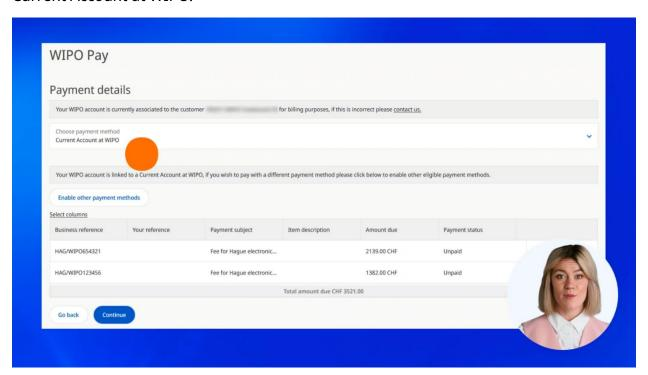


Once your basket is complete, you can proceed with the payment.

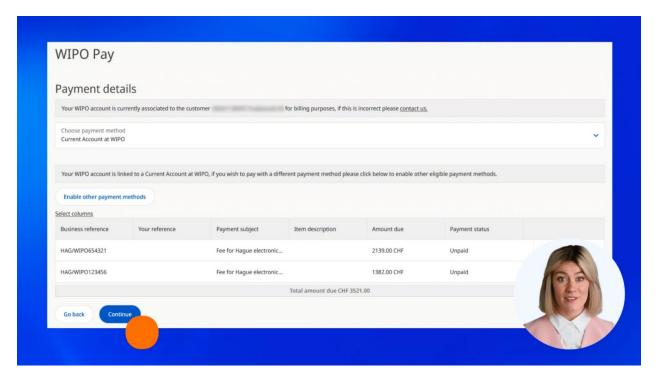


When your WIPO Account and Current Account at WIPO are synchronized, Current Account will appear as a default payment method.

You can learn how to synchronize your accounts in one of our previous tutorials about Current Account at WIPO.

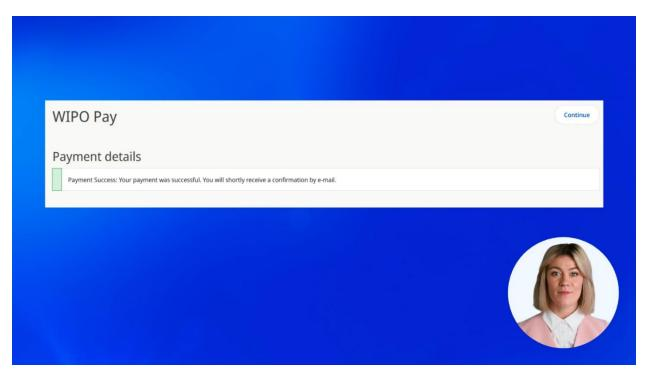


Click on "Continue".



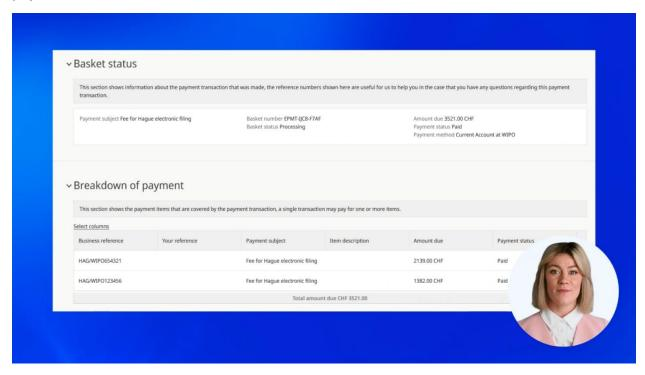
Congratulations! Your payment was successful.

Check your e-mail connected to your WIPO Account: you will shortly receive a payment confirmation.



Under the payment success message, you can find detailed information about your payment transaction.

Please use the provided references for any communication with WIPO regarding your payment.



You can find more tutorials on our website - wipo.int.

Finally, a reminder to **be aware of possible scam attempts** by phone, email, or text message. You can learn more about how to protect yourself from different types of scams on the dedicated webpage on our website.

Thank you for watching our tutorial. See you next time!