

Agenda

- Introduction
- Automated Patent Classification @ Evalueserve IP and R&D Projects
- Use Cases & Key Findings
- Appendix



Presenters



Jeroen Kleinhoven

Global Head of Product Strategy

IP and R&D Business Unit

- Director Evalueserve Netherlands
- The Hague, The Netherlands
- Joined Evalueserve in April 2015
- Former CEO Treparel
- Bachelor Small Business Management (Haarlem)



Dr. Fedde van der Lijn

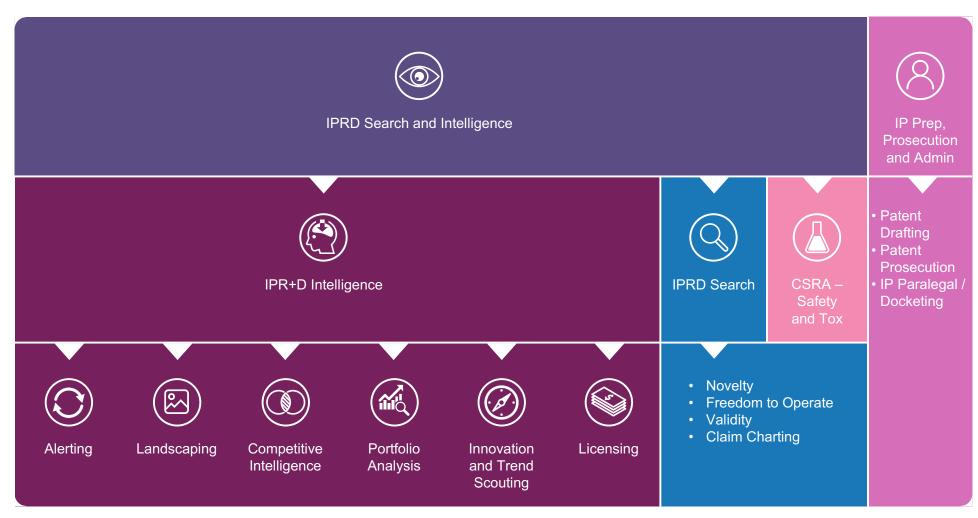
Solution Engineer

IP and R&D Business Unit

- Global Competence Centre for Text Mining IP R&D
- The Hague, The Netherlands
- Joined Evalueserve in April 2015
- Former Head of Solutions at Treparel
- PhD in Biomedical Image Analysis (Rotterdam)
- Treparel developed KMX Patent Analytics in close cooperation with Royal Dutch Philips (2007)
- Evalueserve is a global professional services provider offering research, analytics and data management services.
- With over 3,200 professionals worldwide we are powered by mind+machine™ a unique combination of human expertise and best-in-class technologies.



Our solutions for Global Leaders in IP and R&D



ed.

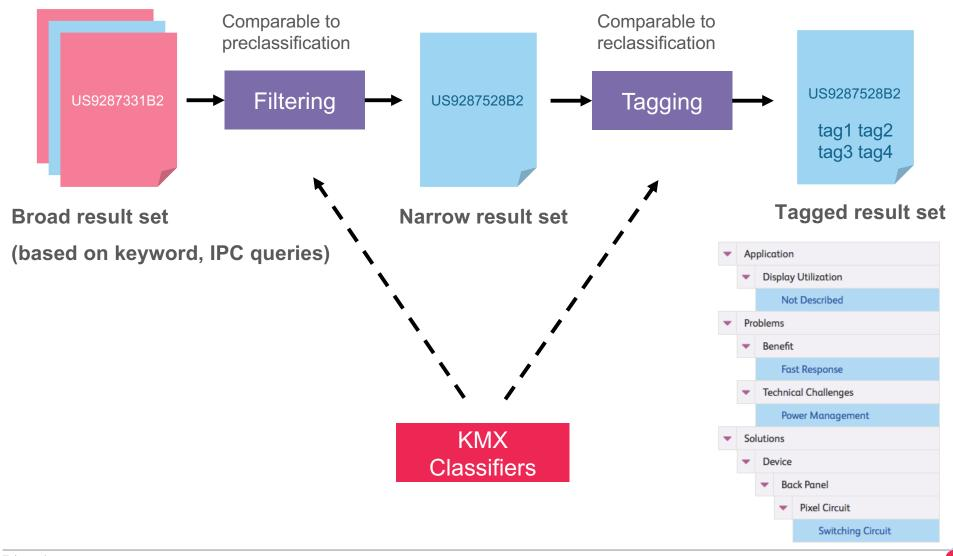
Automated Patent Classification @ Evalueserve IPR+D

Typical Evalueserve IPR+D project workflow

Evalueserve IPR+D Intelligence Solution: i.e. Patent Landscape **Client Review Search and Import Filter and Tag Report & Deliver** Search and import Review and identify Clients have option to Create online reports and potentially relevant relevant and non-relevant review filtering and share project with end documents from 3rd party documents. tagging results users data sources Review workflows can be Label documents to the Single client repository for all IP and R&D data: **Evalueserve Tagging** adjusted to client framework operations relevant and tagged

Filtering and tagging

I.e. patent landscape on OLED technology

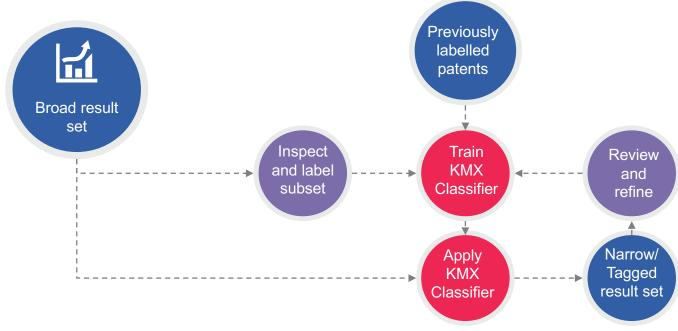


7 / evalueserve.com

©2017 Evalueserve. All rights reserved.

How do KMX classifiers work?

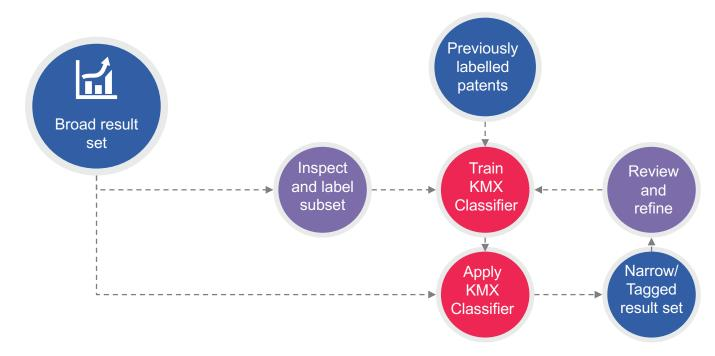
- KMX classifiers are based on a word fingerprint (~1000 most prominent terms in broad result set)
- Classifiers need to be trained using manually tagged examples
 - Filtering: relevant / non-relevant
 - Tagging: i.e. Fast Response / Lifespan / Low Power / ...
- Obtain training data by:
 - Tagging a subset of the broad result set
 - Using previous analyses



©2017 Evalueserve. All rights reserved.

How do KMX classifiers work?

- After training classifiers can run automatically
 - Option to review and refine the training set to improve results
- KMX classifiers generate tag probabilities
 - Filtering: i.e. 95% relevant / 5% non-relevant
 - Tagging: i.e. 67% Fast Response / 12% Lifespan / 15% Low Power / 6% ...





How does Evalueserve IPR+D use KMX classifiers?

- Specific workflow depends on client requirements:
 - Mind + Machine workflows
 - Accuracy is key requirement
 - Possible workflows
 - Classifiers provide first tags, expert reviews
 - Classifiers and expert both provide tags, expert reviews discrepancies
 - Example use cases can be found in appendix
 - Machine only workflows
 - **Efficiency** is key requirement



Machine-only use cases

Case Study 1 – Portfolio Categorization

Automatically assign technology tags to patent portfolio



Organization

Multinational technology and services company

Industry

Telecommunication Equipment



Function (s)

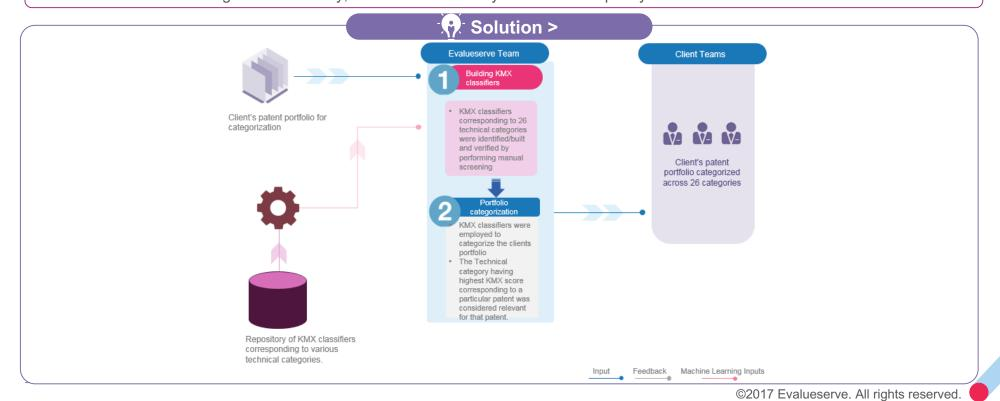
IP Licensing

Geography

HQ in Europe

Business Challenge>

- Client wanted to categorize its own patent portfolio across 26 technical categories
- · Client had limited budget for the activity, and wanted the analysis to be done quickly



Case Study 1 – Portfolio Categorization

Achieved 90% Time savings with Machine approach

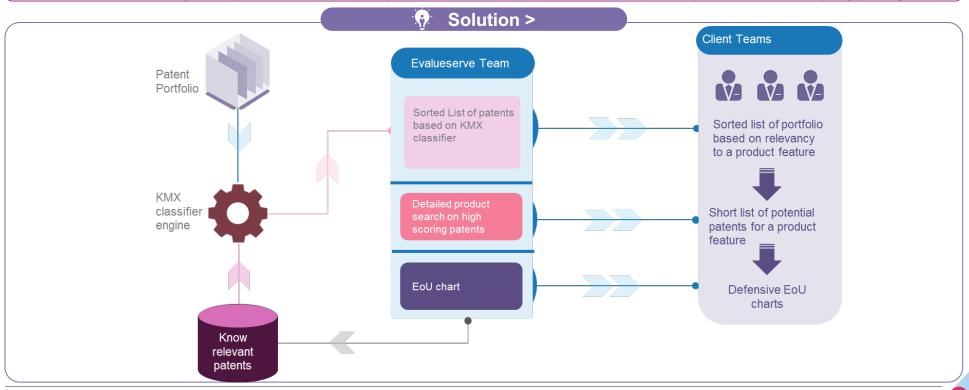
Approach > Enefit > Steps: **Reduction in Man hours vs** "Machine" steps -**Accuracy** · Use already manually categorized 100 90 100 70 patents to create KMX classifiers **Productivity** • Test each classifier with sample set • 90% reduced cost for 50 of patents to fine-tune classifiers. client Use KMX classifier to assign 'score' to each patent to obtain automated Project 1: Mind Project 2: categorization Machine only only Quality ■ Reduction in Man hours (%) Achieved 70% accuracy Accuracy

Case Study 2 – Proactive Patent Defence

Identifying defensive patents against companies posing threat



- Business Challenge >
- · Client wants to be quickly ready with defensive list of patents against companies posing threat to them
- Client wants to identify list of patent from their own portfolio which can be relevant to features of products from company posing threat



Case Study 2 – Proactive Patent Defence

Reduced 35% effort to find a set of relevant patents

Approach >

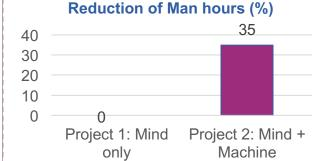
Steps:

"Machine" steps -

- Identify training set for KMX classifier based on known patents relevant for a product feature
- Use various parameter weight setting to identify optimal setting based on KMX landscape
- Identify negative training set from KMX landscape
- Build KMX classifier using the training set and run it on companies own portfolio

"Mind" step, done by client himself -

 Analyze top patents from KMX classifier



Client obtained a sufficient number of patents in both projects

ेक्विं Benefit >

Productivity

 35% reduced effort of client

— Quality

 Client obtained a sufficient number of patents for the defensive list from relevant patents identified using KMX



Key takeaways







- Automated classification is used on a regular basis by Evalueserve
 - To improve accuracy: mind + machine approach
 - To increase efficiency: machine-only approach

- Proven use cases:
 - It can be used for:
 - Filtering relevant documents out of a broad result set (comparable to preclassification)
 - Tagging documents to a hierarchical label tree (comparable to reclassification)

- Case examples
 - Automated classification can lead to clear efficiency gains
 - Portfolio Categorization use case:
 - Efficiency gain: 90%
 - Accuracy: 70%
 - Proactive Patent Defense use case:
 - Efficiency gain 30%
 - Accuracy: 100%*

*Client obtained sufficient number of relevant patents



Thank you!



Jeroen Kleinhoven (jeroen.kleinhoven@evalueserve.com)

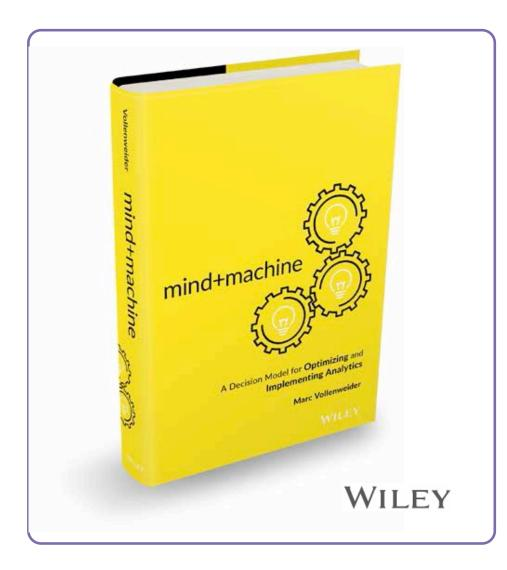


Fedde van der Lijn (fedde.vanderlijn@evalueserve.com)



Recommended read: mind+machine

a decision model for optimizing and implementing analytics



By Evalueserve Co-Founder, Chief Strategist Marc Vollenweider

Decision-makers are reliant on receiving the necessary insight at the right time in a suitable format.

The marriage of the perceptive power of the human brain with the benefits of cutting edge machines is essential because neither mind nor machine can handle the complexities of modern analytics on their own.

Only when the two come together with structure and purpose to solve a problem are goals achieved.

This book by Marc Vollenweider covers the entire end toend value chain of analytics.

Mind+Machine: A Decision Model for Optimizing and Implementing Analytics

by Marc Vollenweider

Link: http://a.co/1eZyrBs

18 / evalueserve.com

amazon

Appendix – Mind+Machine use cases

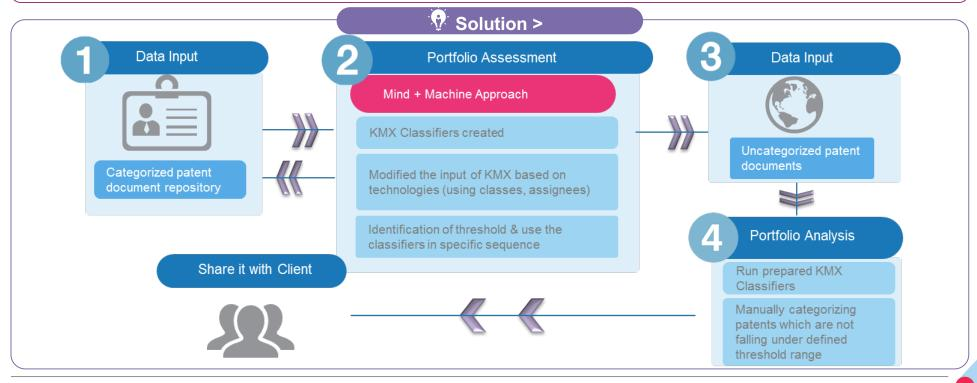
Case Study 3 – Managing bi-annually portfolio updates

Implementing Mind+Machine for identification of domain of patent documents



Business Challenge >

- Client required budget/quick landscape study in which patents are categorized in select technology domains
- Due to large number of published patents (bi-annually (~20k)) and technology specific portfolio, client was facing challenge in doing analysis in low budget



Case Study 3 – Managing bi-annually portfolio updates

Achieved 90% accuracy with Mind+Machine approach, with time savings

Approach >

Steps:

"Machine" steps -

- Use already manually categorized patents to create KMX binary classifiers
- Test each classifier with sample set of patents.

"Machine+Mind operator" step -

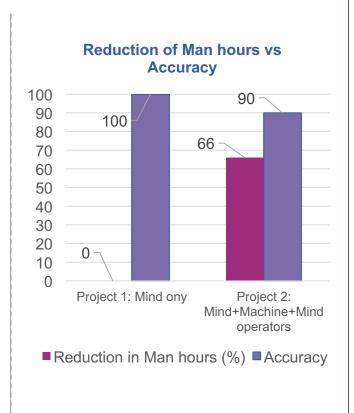
 For every classifier, identify and club/remove overlapping & not relevant technologies with help of assignees, classes and keyword based search string. This means modifying the input of KMX.

"Machine" step -

 Use KMX classifier to assign 'score' to each newly published patent to obtain automated categorization

"Mind" step -

 Manually categorize patents which were not categorized using KMX because they were falling under defined threshold range





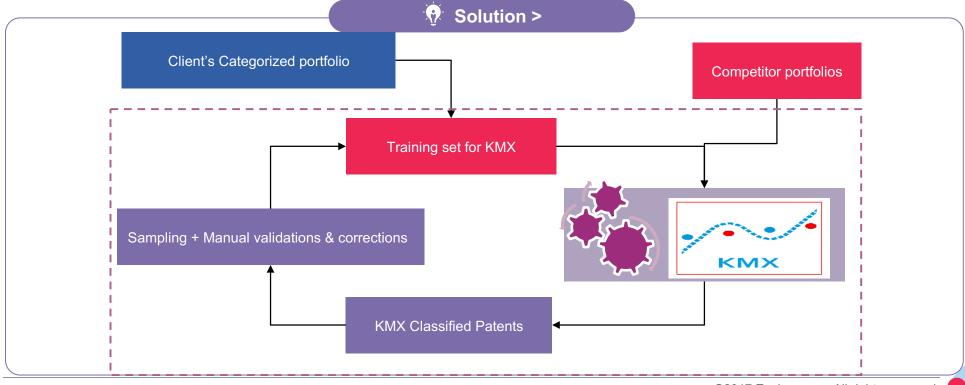
Case Study 4 – Competitive Benchmarking

Implementing Mind+Machine for quick benchmarking study



™ Business Challenge >

- Client wanted to perform a quick competitive benchmark of its own portfolio with their competitor's, in select technical categories
- Client did not want 100% accuracy, but had limited budget for the study



Case Study 4 – Competitive Benchmarking

Reduced 80% cost for client, while providing 70% accuracy

Approach >

Steps:

"Machine" steps -

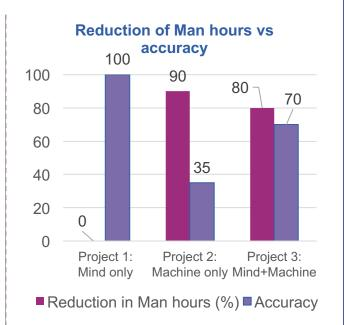
- Identify patents assigned to client and its competitors for last 5 years
- Use existing client's categorized patents to prepare KMX classifiers
- Categorization using KMX classifiers was done for ~40,000 extracted patents

"Mind" step:

 4 iterations of manual checking of ~4,000 patents were performed to further tune KMX classifiers

"Machine" step:

 Modified KMX classifiers were run on entire set of 40K patents





- Productivity
- 80% reduced cost for client
 - Quality
- Ensured 70% accuracy which was minimum expected from client



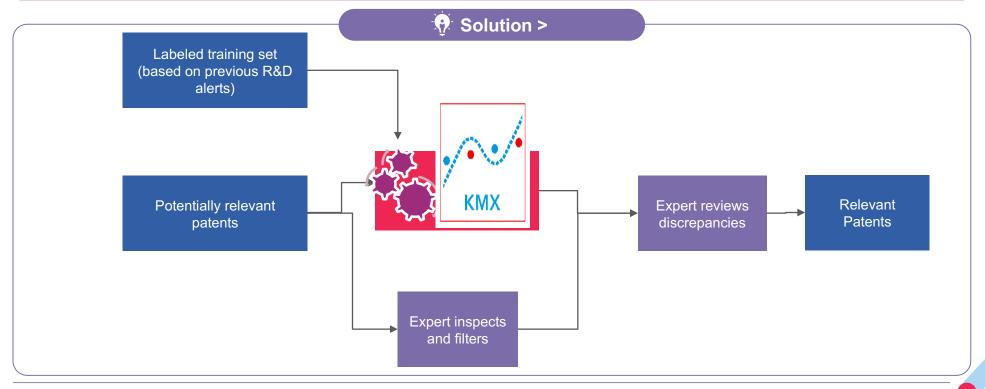
Case Study 5 – Extra review step in R&D alerts

Implementing Mind+Machine for R&D Alerts



M Business Challenge >

- Client maintained monthly R&D alerts, in which experts identified relevant new patents and applications in key technical domains.
- Client wanted to increase accuracy by adding an extra review step, without drastically increasing costs.



Case Study 5 – Extra review step in R&D alerts

Increased accuracy by 3% using Mind+Machine approach

Steps: "Machine" steps One-time setup: Approach > Accuracy 99

 Classifier is trained using previous R&D alert results

Monthly steps:

"Mind" step:

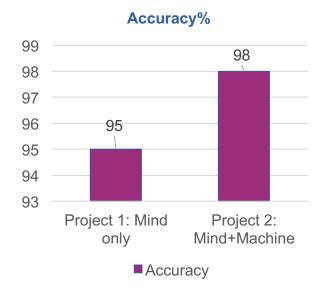
· Expert labels incoming patents

"Machine" step:

KMX labels incoming patents

"Mind" step:

Expert reviews patents for which no consensus was reached





Productivity

 43% increased efficiency compared to workflow with an independent expert review

Quality

 Increased accuracy from 95% to 98%



Use case summary

Case study	Mind+Machine	Accuracy	Efficiency gain
Case Study 1 – Portfolio Categorization	Machine only	70%	90%
Case Study 2 – Proactive Patent Defence	Machine only	100%*	35%
Case Study 3 – Managing bi-annually portfolio updates	Mind+Machine	90%	66%
Case Study 4 – Competitive Benchmarking	Mind+Machine	70%	80%
Case Study 5 – Extra review step in R&D alerts	Mind+Machine	98%	43%

*Client obtained sufficient number of relevant patents

