

### INCENTIVES (OTHER THAN FEE REDUCTIONS) TO ENCOURAGE PATENTING FROM UNIVERSITIES – DEVELOPING COUNTRY EXPERIENCE

Prof. Dr. Fazilet Vardar Sukan

Director of SUNUM Sabanci University Nanotechnology Research Center, Istanbul, Turkey Vice-President of USIMP

Workshop on PCT Fee Reductions for Universities, World Intellectual Property Organization, Geneva, June 18, 2018

### A short Introduction

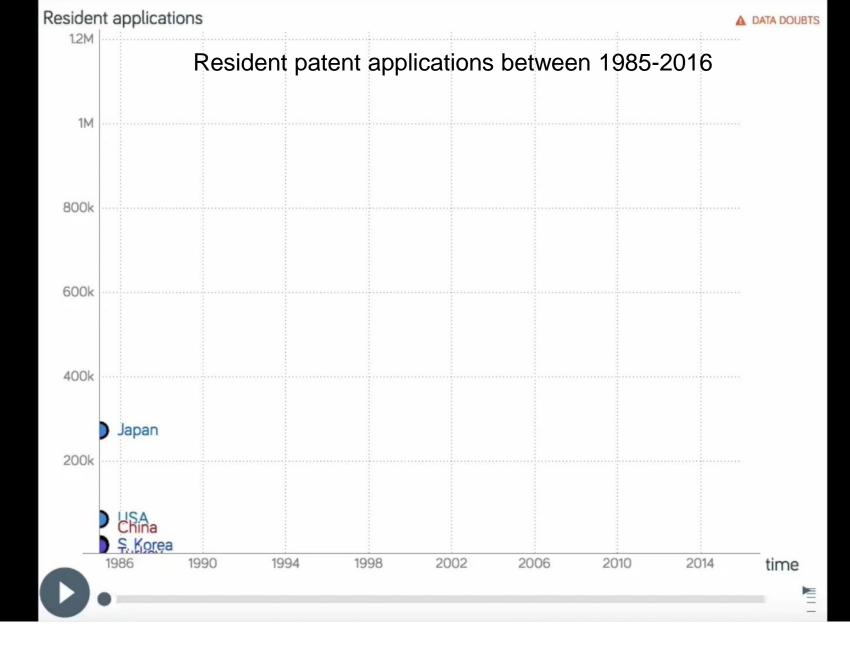
An academician of 35 years with experience in R&D&I arena and University administration.

#### Currently,

- Director of SUNUM Sabanci University Nanotechnology Research Center (2017 )
- Vice-President of USIMP –University Industry Collaborations Platform of Turkey (2008 - ), Representative of USIMP on International Platforms
- Representative in international organisations (ASTP, ATTP, AUTM, EuKTS, EPO Academy)
- RTTP-Registered Technology Transfer Professional -2016
- EuKTS Grandfather certificate -2016

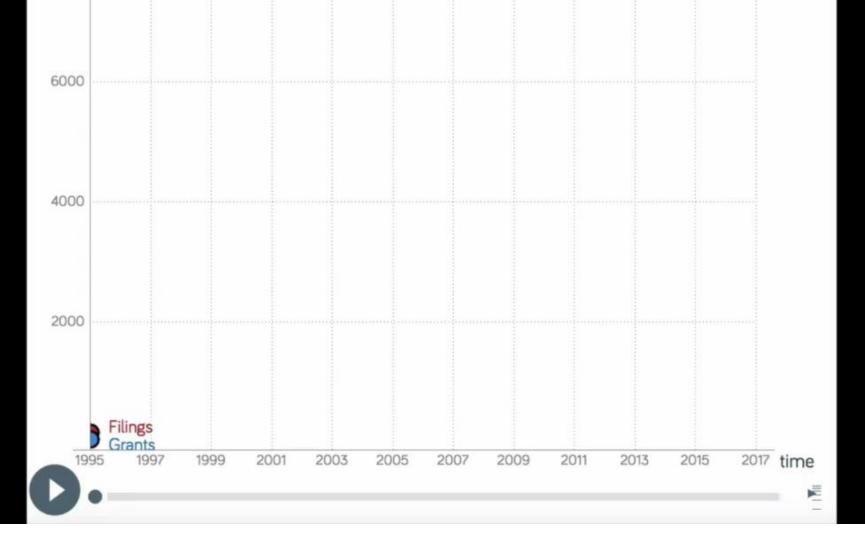
#### Previously,

- Director of Ege University Technology Transfer Office EBILTEM-TTO (1998-2017)
- Vice-President of Ege University Technopark Executive Board (2015-2018)
- Founding Head of Department of Bioengineering (2000-2017)
- National Coordinator for the EPO Project «The Dissemination of IP Knowledge in Universities» (2011-2012)



Resident Patent Filing-Grant Rates in Turkey

#### Resident patent applications and grants in Turkey between 1995-2017





... are one of the Innovative Outputs of Knowledge-based societies;

together with trademarks, registered designs and scientific publications as well as material transfer agreements and business method patents.

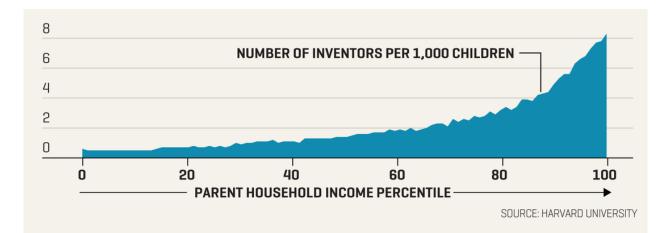
# ...REQUIRE ECOSYSTEMS FACILITATING, ENCOURAGING & AWARDING

FREE THINKING AND CREATIVITY...

### **CREATIVITY vs ECONOMIC STATUS**

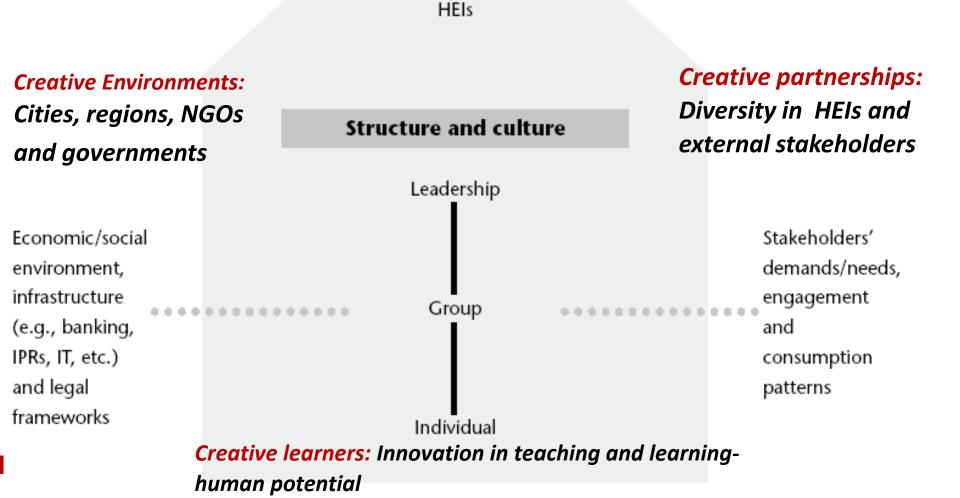
#### A Study conducted by Harvard University (WORLD ECONOMIC FORUM -wef.ch/2Jz3SnG)

- Children from the top 1% of household incomes were found to be 10 times as likely to become inventors when they grew up as their middle- and low-income peers.
- White children were three times as likely as black children, and girls go on to hold just 18% of patents in the U.S.
- Having a mentor or a role model that's in some sense similar to you is important."

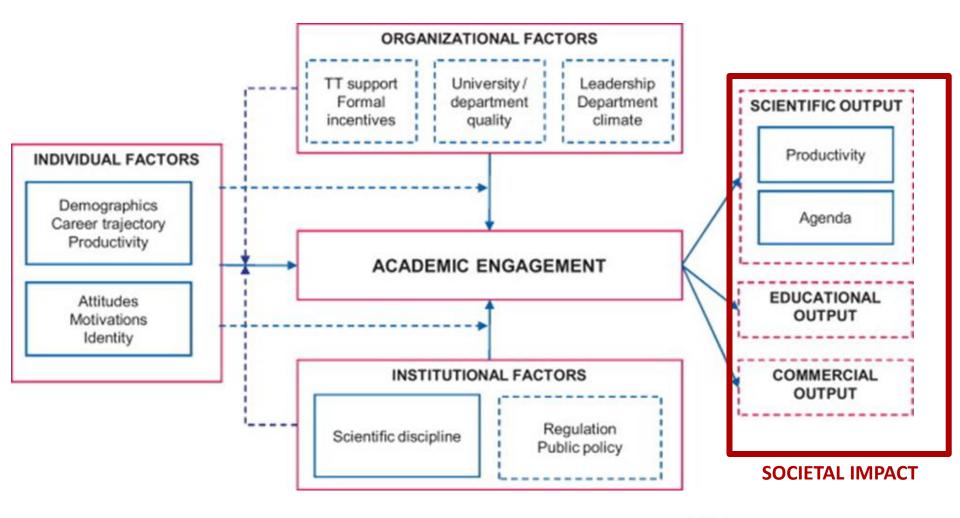


### **CREATIVITY IN HIGHER EDUCATION**

**Creative Institutions:** structures and leadership with future orientation, actively seek to influence future developments, rather than be grounded in the past or simply react to external pressures



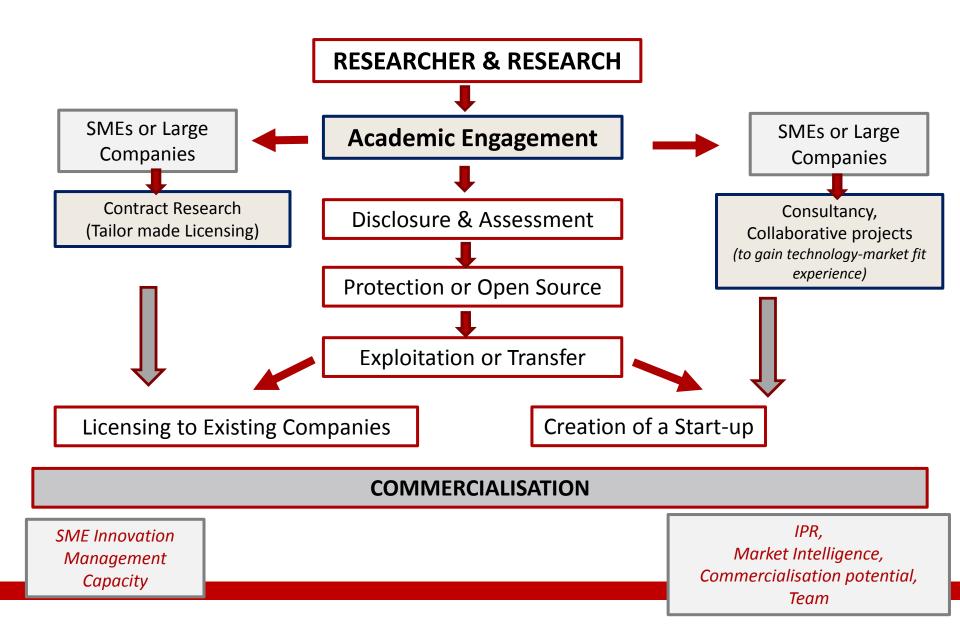
### **Factors for Academic Engagement**





### **Creating a Societal Impact from Research Results-**

Path from knowledge to market



# **Turkish Universities**

Total of 204 Universities spread out to 814.578 km2

**Researchers** – *approximately 80,000* 

**State Universities**: 60,384 (21,205 Female – 39,179 Male)

18,920 Professors, 13,091 Associate Professors, 28,373 Assistant Professors

Private Universities :12,314 (4,905 Female – 8,354 Male )

3,487 *Professors,* 1,927 *Associate Professors ,* 6900 *Assistant Professors* 

128 Patent Information Centres of TURKPATENT active - 72 at universities

## **INHERENT WEAKNESSES**

## in Turkish HE System for a Culture of Creativity

- One-size fits all concept
- Questionable institutional autonomy
- Rigid institutional structures restricting initiative taking
- Limited interdisciplinarity and institutional cooperation
- Lack of an innovation-friendly human resource policy
- Permanent positions as civil servants and promotions not strictly based on performance
- Over-extended teaching load
- Limited cross-fertilisation for research and economic output THUS LIMITED SOCIETAL IMPACT...

### ÜNİVERSİTE - SANAYİ İŞBİRLİĞİ MERKEZLERİ PLATFORMU

### **TECHNOLOGY TRANSFER ECOSYSTEM**

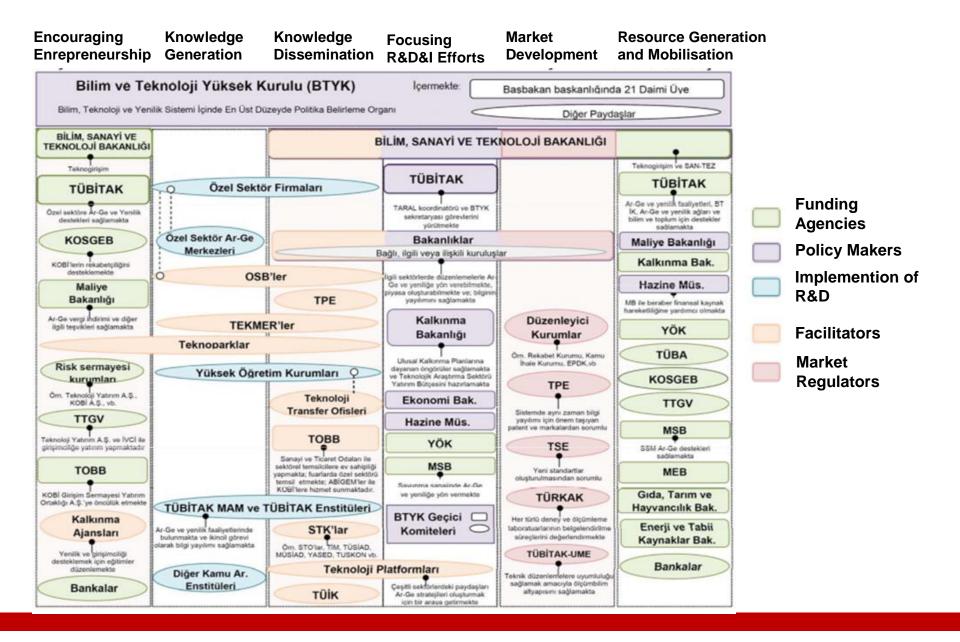


Technology Transfer Accelerator TTA-Turkey Advisory Services and Networking

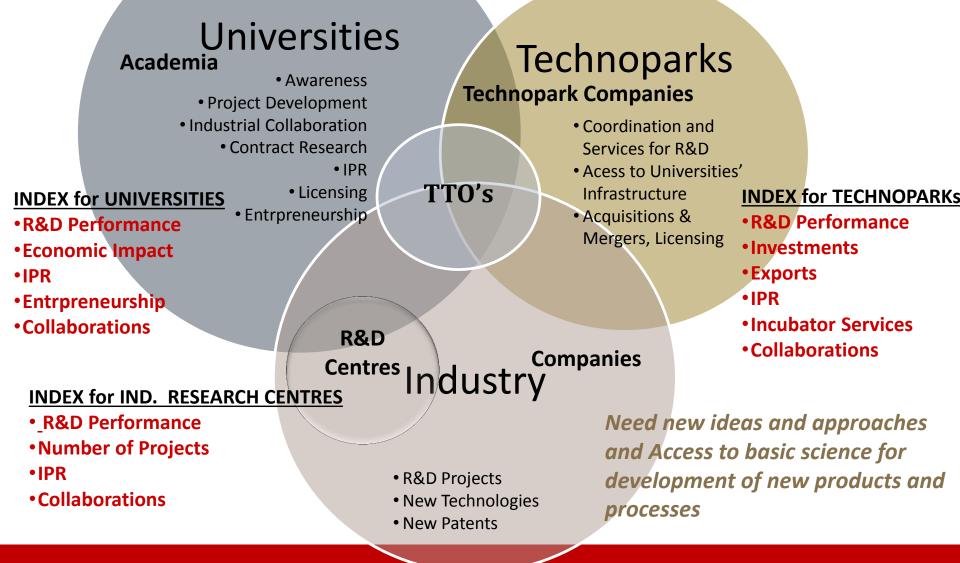
Turkish Technology Transfer Ecosystem - Jan 2017



### The Public R&D&I Ecosystem



Partially in an ivory tower - Need realistic projects for patents with commercial value Need collaborations and networks to improve the R&D&I capacity and competitiveness of their clients



## **Outputs of Research Results**

Publications	TR	World
Top 25% Impact Journals	21 %	44%
Second 25%	22%	25%
Third 25%	23%	18%
Lowest Impact Journals 25%	32%	14%

Exports (added-value)	2000	2017	Difference
High	7.8 %	3.8%	-4.0%
High-Medium	20.4%	34.2%	+14.2%
Medium-Low	20.5%	28.7%	+8.2%
Low	51.3 %	33.3%	-18.0%



#### **European Innovation Scoreboard - 2016**

### Turkey is a Moderate Innovator – performance increased by 13.2% relative

that of the EU in 2010			
	European Innovation Scoreboard	2010	2016
	Summary Innovation Index	46.5	56.7
	Human Resources	16.8	45.7
	Attractive Research Systems	27.3	27.2
Innovation Score Board for Turkey	Innovation-Friendly Environment	88.5	110.9
	Finance and Support	69.9	69.9
	Firm Investments	22.9	142.1
	Innovators	98.4	83.9
Common lan quetien	Linkages	65.1	62.9
Summary Innovation Index	Intellectual Assets	17.3	21.5
Писк	Employment Impacts	0.0	9.7
Sales Impact Human Resources	Sales Impacts	38.1	47.8
	on-Friendly conment	<b>ÜSİMI</b> Sanayi işbi	

MERKEZLERİ PLATFORMU

### **Global Competitiveness Index -2017-2018**

#### Key indicators, 2016

Source: International Monetary Fund; World Economic Outlook Database (April 2017)

,					Course. Intern		ary rand, mon			o (ripin zorr)
Population millions			79.8	GDP p	oer capita US\$					10,742.7
GDP US\$ billions			857.4	GDP (	PPP) % world GD	)P				1.66
Performance overview										
Index Component	Rank/137	Score (1-7) Trend	Distance from best	Edition	2012-13	2013-14	2014-15	2015-16	2016-17	2017-18
Global Competitiveness Index	53	4.4 —		Rank	43 / 144	44 / 148	45 / 144	51 / 140	55 / 138	53/137
Subindex A: Basic requirements	60	4.8		Score	4.5	4.5	4.5	4.4	4.4	4.4
h 1st pillar: Institutions	71	3.8								
++2nd pillar: Infrastructure	53	4.5					1st pillar: Institutions			
🗟 3rd pillar: Macroeconomic environment	50	5.1			12th p Innov		1	2nd pill Infrastr		
👌 4th pillar: Health and primary education	84	5.6				<b>-</b> /~		$\wedge$		
Subindex B: Efficiency enhancers	51	4.4			11th pillar: Business sophistication	$\langle \rangle \rangle$	A A		3rd pillar: Macroeconor environment	nic
🗐 5th pillar: Higher education and training	48	4.8				1 Dor	310			
🖑 6th pillar: Goods market efficiency	53	4.5			10th pillar: Market size			P	4th pillar: Health and education	
🖉 7th pillar: Labor market efficiency	127	3.4 ~				1 m				
🚔 8th pillar: Financial market development	80	3.8			9th pillar: Technological readiness	$\bigtriangledown$			5th pillar: Higher educat and training	lon
It pillar: Technological readiness	62	4.4 ~~~			$\rightarrow$	th pillar:		6th pillar		
🛟 10th pillar: Market size	14	5.5			Financia		7th pillar:	Goods m efficienc	arket	
Subindex C: Innovation and sophistication factors	66	3.7					Labor market efficiency			
🤳 11th pillar: Business sophistication	67	4.0								
* 12th pillar: Innovation	69	3.3	-		Tu	rkey E	Europe and	North Ame	erica	

SANAYI SBIRLIĞI ⊃ ÜSİMP ÜNİVERSİTE - SANAYİ İŞBİRLİĞİ MERKEZLERİ PLATFORMU

## **Major Problems**

- R&D Supports lacking in thematic / sectoral / output focus
- Input oriented R&D Support mechanisms not measuring outputs leading to low commercialization of R&D results,
- Insufficient Supports for multi-disciplinary large projects involving cross-sectoral collaborations, thus insufficient validation for transforming prototypes into production
- Lack of Multi-stage R&D supports with feedback loops facilitating the reiteration of intermediate outputs of projects
- Insufficient funds available for mobilizing critical mass of qualified human resources in priority areas
- Insufficient funds for early stage start-ups and lack of country and sector planning in international collaborations
   ÜSİMP

# **Major Problems**

- Lack of a national R&D&I Strategy no positive discrimination in R&D Supports for high technologies
- A knowledge asymmetry existing between large companies and SMEs
- Not enough demand from companies for science graduates or doctorates



# **Global Trends**

- Customer or end-user oriented R&D collaborations with special emphasis on commercialization of Research results
- Distributed production and increasing specialization amongst companies highlighting local needs & expertise
- High correlations between governance of companies and R&D&I inputs
- Support programmes for pioneering research at frontiers of science
- Specialised centres of excellence for clustering of high calibre researchers
- Early-stage investments coordinated by Science parks or specialised TTOs
- National sectoral focus in **Strategy Documents** leading to mega-projects
- **Pre-competitive research** encouraged within collaborative networks



## How Can University Patenting Be Encouraged?

### WHAT HAS BEEN DONE SO FAR?



## **Major Laws**

- **4691** Techoparks, *26 June 2001*.
- 5746 Industrial R&D Centres, 12 March 2008
- 6550 Research Infrastructures, 10 July 2014
- 6676 R&D Incentives, 16 February 2016
- 6769 New IPR Law, 10 January 2017
- 7033 Production Package, 18 June 2017

## New Model for Turkey - proposed

Phase 1: Collaborative Networks

**Interface Supports** 



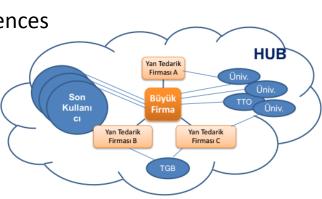
OUTPUTS: Product/Theme Roadmaps Strategic Partnerships Phase 2: Strategic Products

Mega R&D Supports



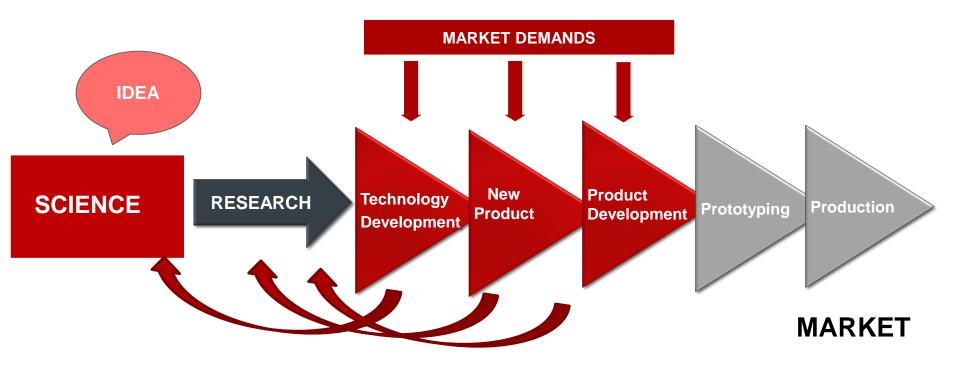
OUTPUTS: Strategic Products Strategic Technologies Sharing Knowledge/Experiences Phase 3: Industrial Innovation Partnerships

#### R&D Supports for Networks in Priority Areas



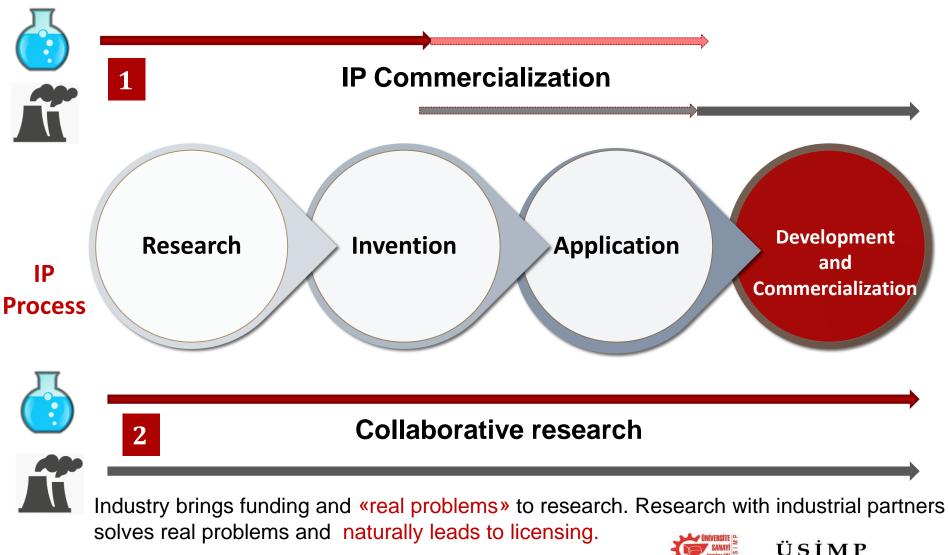
## **The Approach**

### **IDEA**



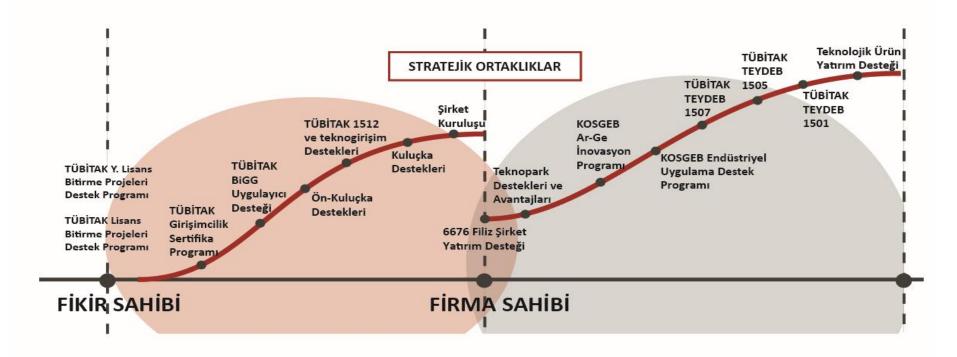


### **Options for Universities**



NİVERSİTE - SANAYİ İŞBİRLİĞİ MERKEZLERİ PLATFORMU

### **R&D SUPPORTS – Seamless Chain of Funding**



Better alignment of the well-intentioned, but often separate, efforts of the many players may be necessary ...

## EPO for the Project "The Dissemination of IP Knowledge in Universities" - March 2011- December 2012

- First initiation 21 February 2008 EPO Roving workshop
- Implemented in cooperation with EPO, OHIM, TURKPATENT
- Goals
  - Raising the current level of awareness and knowledge on IPR in Turkish Universities.
    - Sharing of Best Practices, Coordination of Inter-University Communication For Building On Experiences And Supporting Excellence
    - Establishment of IPR Policy and Increasing Awareness of IPR at Universities
  - o Integration of IP courses at different levels into university curricula
    - Short Training Modules (Certificate Programmes)
    - Multidisciplinary Advanced Programmes Leading to IP Specialists
  - o Integration of IP in knowledge transfer activities of the universities
  - Establishment and improvement of IP Offices and TT Offices within the universities.
  - Simplifying the Procedures for the Commercialization of Inventions Generated By Universities



## **ACHIEVEMENTS**



### ESTABLISHMENT OF NETWORK

- A Steering Committee chaired by the TURKPATENT President,
- 40 members: 7 Regional Coordinators, 26 Representatives,

### **AWARENESS ACTIVITIES:**

- Events organized at 23 different Universities.
- Presentations to University Senates, Engineering Deans' Council
- IPR awareness activities incorporated into activities organized by universities
- Free seminars and certificate programs organised by different institutions,

### **INSTITUTIONAL SYNERGIES CREATED:**

Liaisons with University – Industry Centers Platform (USIMP), Research based Intangible Assets Platform (ARTEV), Association of University Technology Managers (AUTM), etc



## **ACHIEVEMENTS-2**

**DUE DILIGENCE SURVEY: A**n on-line for *"Awareness of Industrial Property Rights (IPR) in the Turkish Universities"* 

- University Rectors mobilized, the Heads of Departments completed the survey and 2985 responses were collected (82% response rate)
- A comprehensive final report was prepared in June 2012.

#### **TEACHING:**

- Over 400 Volunteers from universities as trainers were identified in 4 regions.
- Translation of EPO teaching kit was completed
- Training programmes for trainers on IPR and Technology Transfer were organised.
  PATENT APPOINTMENT SYSTEM: face-to-face appointments initiated by TURKPATENT
  ESTABLISHMENT OF TTOS: A TUBITAK initiated a special support program for the establishment of TTOS

UNIVERSITY IPR POLICIES: A sample document developed as a template



### **Improving the Ecosystem – USIMP National Patent Fair**

In November each year since 2015...

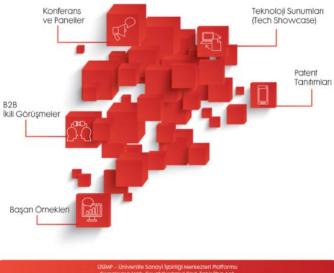
#### **Only University originated Patents...**

	2015	2016	2017
Participating TTOs and R&D Centres	17	19	23 + 5
Patents Exhibited	126	124	147
Participants	350	400	515
Participating Companies	30	76	102
B2B Meetings	5	32	75
Sponsors	11	15	6
Partners			8



#### **ÜSİMP ULUSAL PATENT FUARI - 2018**

Üniversitelerin Patentleri Sanayi ile Buluşuyor 14-15 Kasım 2018 Harbiye Askeri Müzesi, Şişli - İstanbul





# **Initiatives from TURKPATENT**

In addition to numerous awareness activities and active contributions to various events...

- ISIF Istanbul International Inventions Fair Open to all
- An on-line Technology Platform announcing licensing opportunities <a href="http://www.teknolojitransferi.gov.tr/TeknolojiTransferPlatformu/">http://www.teknolojitransferi.gov.tr/TeknolojiTransferPlatformu/</a>
- A patent Competition for University Students "PATENTLE TÜRKİYE" – ideas with no protection ?
- A Patent Valuation Platform a possible conflict of interest ?



## **Financial Support Programmes of TUBITAK**

### **International Patents**

- Support for International Patent Applications JPO, USPTO, EPO, WIPO (PCT)
- Search Reports Invention Valuation
- Support for International Examination Reports provided the application is made to TPE
- International Patent Award individuals, universities & companies.

### **National Patents for:**

- Turkish Patent Attorneys / Turkish Patent Agents,
- Search & Examination reports
- Awards to patent agents & to those with patents granted



### Patent Support Program - TUBITAK & TPI

signed a new protocol on February 08, 2018 to increase patenting activity in the country:

- all the costs for international patent applications and international search reports under PCT will be funded by TUBITAK provided that Turkish applicants select TURKPATENT as International Search Authority (ISEA) and International Examination Authority (IPEA).
- China and South Korea has been included among the group of countries (USA, EPO, JAPAN) where costs for patent applications filed by Turkish residents are supported.
- Funds available to *Turkish Patent Attorneys / Turkish Patent Agents* for their professional development and supporting the inventors have been increased.



## **Outputs of Research Results**

	Rank in 2016	Number in 2016	Increase in the last 10 years
No of Publications	18	32,000	2.1%
No of Publications per Million Population	53	395	-
No of Patents	21	1012	4%
No of Patents per Million Population	40	13	-



## **Possible Reasons for Improvements**

#### **FIRST PHASE** – EPO initiated Awareness project

- Increase in IPR awareness within Universities / University administrations
- Increasing effect of Patents on academic promotions New courses on IPR
- New graduate programmes on IPR
- Increase in the number of Technology Transfer Offices

#### **SECOND PHASE** – Impact of TTO's

- Improved quality of research outputs through the involvement of the end-users (companies)
- Increasing trends for university-corporate collaborations leading to Joint projects and joint IP.

#### THIRD PHASE – New Patent Law – January 2017

- At least 30% of royalties going inventors royalty sharing incentives
- Increased weight of patents in academic promotions
- Commercialisation overheads- revenue creation for University administrations to be used for new inventions
- Still some complications....



# Thank you

#### Prof. Dr. Fazilet Vardar Sukan

Director of SUNUM Sabanci University Nanotechnology Research Center, Istanbul, Turkey Vice-President of USIMP

Mail: <u>fazilet.vardar@gmail.com</u> Twitter: @faziletvardar LinkedIn: /in/faziletvardarsukan/

