

### Statistics relating to PCT applications by universities

Geneva, June 18, 2018

Hao Zhou

Data development section WIPO Economics and Statistics Division

### How do we identify universities?

Method: keywords matching (affirmative or negative)

3000+ keywords used: UNIVERSITY, COLLEGE, ECOLE, HOCHSCHULE, ... ...

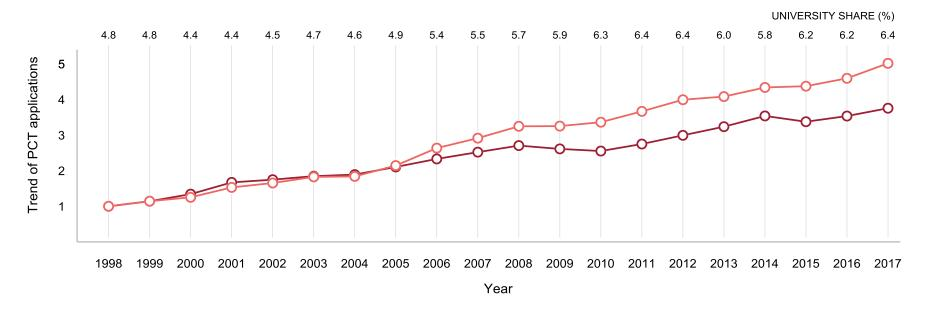
Non-obvious names & abbreviations: ISIS INNOVATION LIMITED ARIZONA BOARD OF REGENTS EPFL, ETH, ENSAM, ... ...

Controlling for false-positive results (user confirmation)

Results "good enough" for statistics



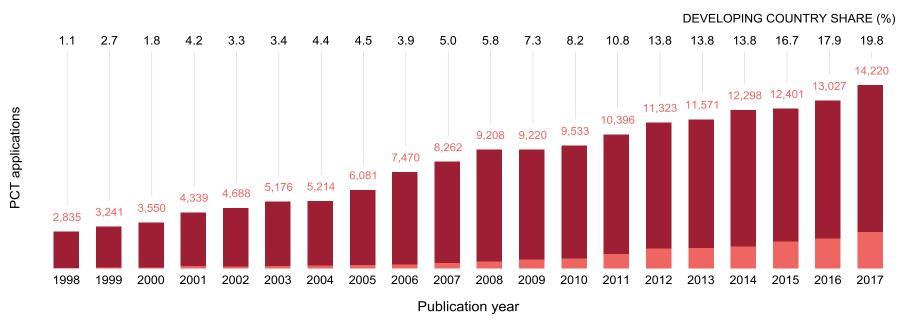
- Universities intensified PCT involvement
- University share is still very low



TOTAL PCT APPLICATIONS PCT APPLICATIONS BY UNIVERSITIES



Universities from developing countries are catching up (developing country = countries qualified for PCT fee reduction)

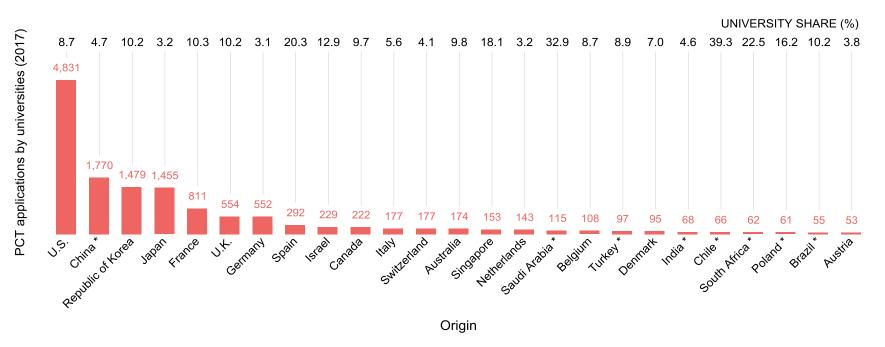


BY UNIVERSITIES FROM DEVELOPING COUNTRIES

BY UNIVERSITIES FROM DEVELOPED COUNTRIES

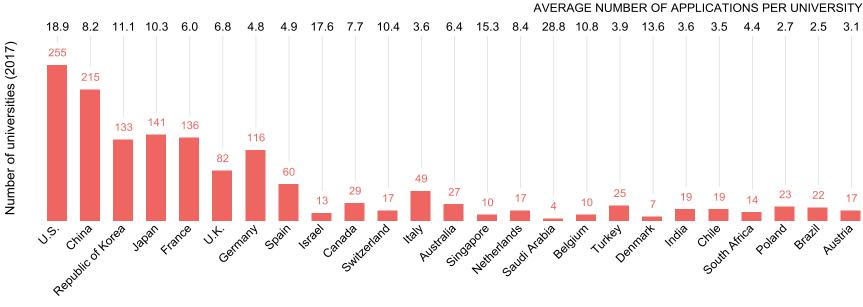
WIPO WORLD INTELLECTUAL PROPERTY ORGANIZATION

- U.S. universities filed most, followed by East Asian countries and European countries
  - Large share of applications were filed by universities in Chile and Saudi Arabia



WORLD INTELLECTUAL PROPERTY ORGANIZATION

#### Number of universities using PCT:



Origin

WIPO WORLD INTELLECTUAL PROPERTY ORGANIZATION

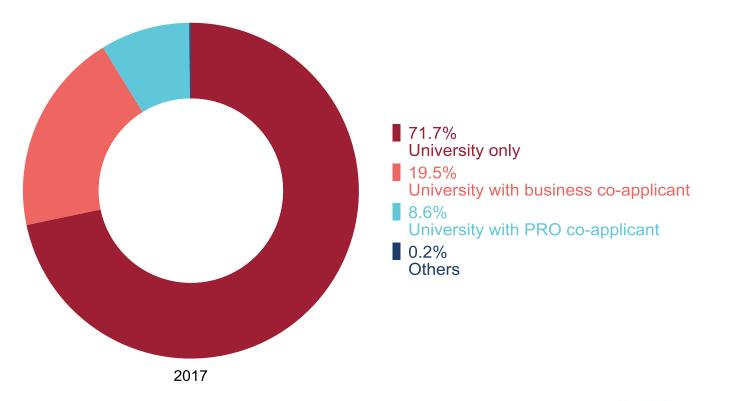
For example, two universities in Saudi Arabia filed most of PCT applications for that country:

KING ABDULLAH UNIVERSITY OF SCIENCE AND<br/>TECHNOLOGY99KING FAHD UNIVERSITY OF PETROLEUM AND<br/>MINERALS16



### Do universities collaborate with companies?

- Most universities file alone
- Some file together with companies or PROs





## Do universities collaborate with companies?

- Among applications jointly filed by universities and other institutions, 86% of them are within the same country
  - Cross-country collaboration (2017):

University	Company	Applications
U.K.	U.S.	20
U.S.	Switzerland	18
U.S.	Japan	18
Saudi Arabia	U.S.	13
China	U.S.	12
U.S.	China	12
U.S.	Republic of Korea	12

# Do universities collaborate with companies?

Example of U.S. – China collaboration (2017):

U.S. university	Chinese company	Applications
ARIZONA STATE UNIVERSITY	STATE GRID CORPORATION OF CHINA	4
KENT STATE UNIVERSITY	BOE TECHNOLOGY GROUP CO.,LTD	3
MIDDLE TENNESSEE STATE UNIVERSITY	GUANGXI BOTANICAL GARDEN OF MEDICINAL PLANTS	1
MIDDLE TENNESSEE STATE UNIVERSITY	INSTITUTE OF MEDICINAL PLANT DEVELOPMENT	1
RICE UNIVERSITY	HUAWEI TECHNOLOGIES CO., LTD.	1
RICE UNIVERSITY	SHANGHAI INSTITUTE OF MICROSYSTEM AND INFORMATION TECHNOLOGY	1
UNIVERSITY OF CALIFORNIA	GUANGZHOU INSTITUTES OF BIOMEDICINE AND HEALTH	1
UNIVERSITY OF PITTSBURGH	GENERON (SHANGHAI) CORPORATION LTD.	1
UNIVERSITY OF TEXAS SYSTEM	HUAWEI TECHNOLOGIES CO., LTD.	1

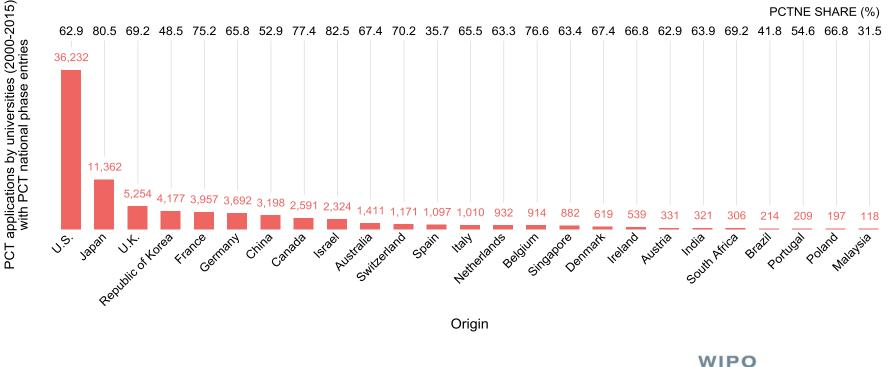
### Do universities enter national phase?

- Two thirds of applications from universities entered PCT national phase (2000 – 2015)
  - That share is slightly higher for jointly filed applications (73%)

All university applications (2000 – 2015)	
Total applications	130,730
Applications with national phase entries	84,502
PCT NPE share (%)	65%

#### Do universities enter national phase?

- Most applications from Israel and Japan entered national phase
- Relatively low percentage of application from Malaysia, Spain and Brazil entered national phase



WORLD INTELLECTUAL PROPERTY ORGANIZATION

### How much did universities pay for PCT?

- In 2017, applications by university-only applicants accounted for around 14 million Swiss francs
- Universities from developed countries payed the most

Type of applicant	Applications in 2017	Fees (million CHF)
University from developed countries	7902	10.8
University from developing countries	2296	3.1

#### **Questions?**

