#### BNDES Intangible Capital - Agenda May, 2008 IC4 – The New Club of Paris

#### José Arnaldo Deutscher Helena Tenório Veiga







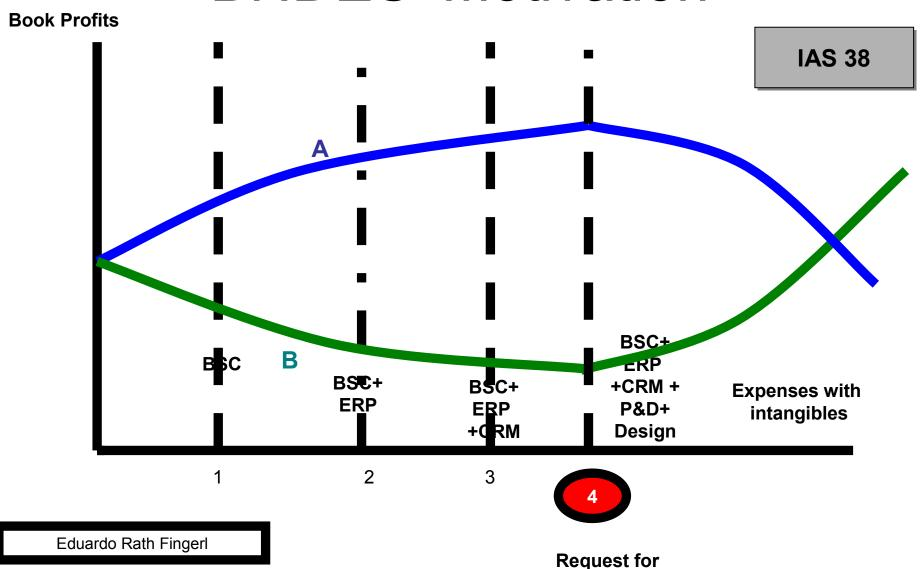


## CONFERENCIA DE OMPI - ARGENTINA DISPONIBILIDAD DEL CAPITAL INTELECTUAL

### EL ROL DE LOS INTANGIBLES COMO HERRAMIENTA PARA OBTENER FINANCIAMIENTO

Adquiriendo su Capital Intelectual: la relevancia de uma auditoría en Propiedad Intelectual en su estrategia de negocios y de la valoración de sus activos intangibles

## **BNDES' Motivation**



support

# BNDES in the Knowledge Era

Challenges for BNDES's operations:

Knowledge Economy vs Industrial Society



Credit Risk: higher emphasis on the future

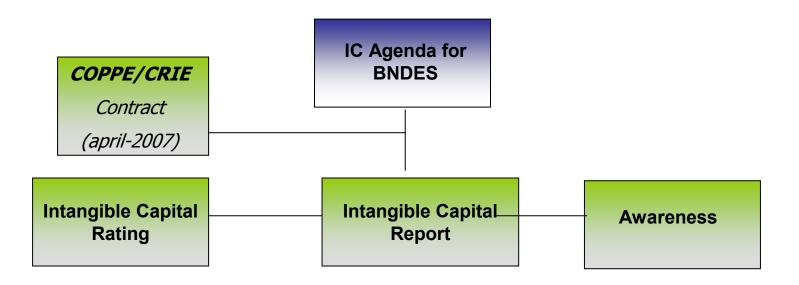


New Approach for Evaluating and Monitoring of Projects / Enterprises / Economic Groups



New factors to be observed: intangible assets

#### BNDES' Intangible Capital Agenda



- Develop metrics and scorecards for <u>quick IC</u> assessment by BNDES
- Improve valuation, avoiding inefficient allocation of resources by the capital markets and/or BNDES
- Encourage companies to build Intangible Capital
- Encourage companies to show Intangible Capital
- Introduce the topic into the business and policy agendas

# The Intangible Capital Agenda

- April 2007 BNDES hired / CRIE / COPPE / UFRJ
- April September Methodology development and validation
  - pilot project with 3 listed companies and 1 small company to build an Intangible Capital Rating and an Intangible Capital Report
- October Intangible Capital Workshop
- March 2008 Validation II 37 companies were interviewed
- March April 2008 Methodology revision and customization
- July 2008 Implementation start up

#### **SEMINÁRIO**



O Banco Nacional de Desenvolvimento Econômico e Social - BNDES convida para o seminário **Avaliando os Capitais Intangíveis no Brasil**, a ser realizado nos dias 29 e 30 de outubro de 2007, no BNDES - Auditório Reginaldo Treiger - Av. Chile, 100 - 1º subsolo - Centro - Rio de Janeiro.












Seed Money Fund R\$ 100 M 50 new ventures (science based start ups)





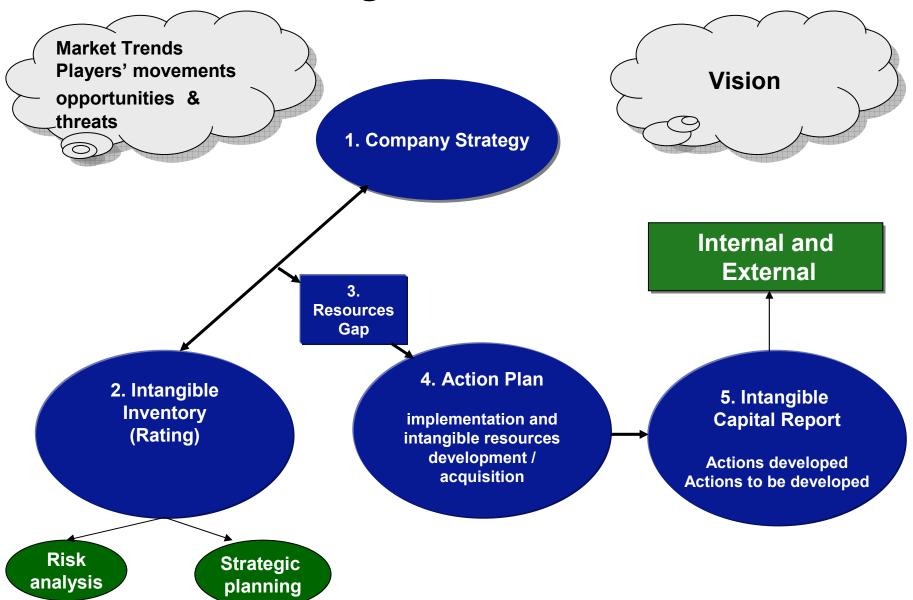


### **CRIATEC'S SHARED VISION**



There is a "valley of death" in between science and the market

Intangibles Mindset



# Intangible Capital Rating

Capitals	Assets / Competencies	Indicators	Questions
6	19	53	53

Capitals (6)	Assets / Competencies (19)
4. Otrotonio	1.1 Apparatus / Competence in monitoring the market
1. Strategic	1.2 Apparatus / Competence in Formulating, Implementing and Following-up the strategy.
	2.1 Financing System
	2.2 Regulatory Environment (Institutional Aspects)
2. Environmental	2.3 Innovation Environment
	2.4 Infra-structure and logistics
	3.1 Clients / Contract Portfolio
	3.2 Suppliers
3. Relationship	3.3 Trademarks - Reputation
	3.4 Network – Interaction with the stakeholders
	3.5 Insertion in the Market
4. Structural	4.1 Corporate Governance
	4.2 Processes
	4.3 Innovation Capacity
5. Human	5.1 Administrators
	5.2 Operators
	6.1 Trustworthiness of the Administrator
6. Financial	6.2 Strategic Risk Administration
	6.3 Financial Intelligence

Capitals (6)	Assets (19)	Indicators (53)
2. Environmental	2.3 Innovation Environment	2.3.1 Local Innovation System  (Universities, Research Centers, Clients, Suppliers, VCs, Incubators, Entrepreneurs Mindset,)
		2.3.2 Intellectual Property System

Capitals	Assets / Competencies (19)	Indicators	Questions / Auditing
(6)		(53)	(53)
2. Environmental	2.3 Innovation Environment	2.3.2 Intellectual Property System	How efficient is the innovation protection system - Patents?  Do the research centers have clear rules for technology transfer?  Is there investor protection to invest in a Research Center / University spin offs?

Intangibles Rating Methodology		
Capitals	Weights	
	Large Corporations	SME
1. Strategic	20%	25%
2. Environmental	10%	15%
3. Relationship	15%	15%
4. Structural	25%	15%
5. Human	20%	25%
6. Financial	10%	5%
	100%	100%

# Intangibles Rating Methodology Rating of Company X - questions

Capitals	MARK	MARK (maximum)	Rating
Strategic	1.12	1.40	80%
Environmental	0.50	0.70	71%
Relationship	0.76	1.05	73%
Structural	1.33	1.75	76%
Human	1.04	1.40	74%
Financial	0.56	0.70	80%
RATING	5.31	7.00	76%

# Intangibles Rating Methodology Environmental Capital

Assets	Indicators	Mark	MARK (maximum)	Rating
2.1 Financing System	2.1.1 System's Completeness Degree	0.12	0.14	82%
2.2 Regulatory Environment (Institutional Aspects)	2.2.1 Regulatory Level of the Sector	0.13	0.19	68%
2.3 Innovation Environment	2.3.1 Innovation system	0.05	0.08	68%
(P&D) and Entrepreneurial Spirit	2.3.2 Intellectual property	0.06	0.10	61%
2.4 Infra-structure and logistics	2.4.1 Physical	0.09	0.13	71%
	2.4.2 TICs (IT + Communication)	0.05	0.07	79%
RATING		0.50	0.70	71%

#### Intangibles Report Methodology Internal Report

Chapters	Description
1. Market	<ul><li>New market trends</li><li>Players` movements</li><li>Opportunities and Threats</li></ul>
2. Strategic positioning	<ul> <li>Strategy to deal with:         <ul> <li>opportunity(ies) or threat(s)</li> </ul> </li> <li>Resources Inventory (do we have?)</li> <li>Gap</li> <li>Action Plan</li> </ul>
3. Intangible Capitals Report	<ul> <li>Actions developed in the period and disbursements,</li> <li>Actions to be developed in the next period and disbursements.</li> </ul>

#### Validation 1

- Four companies of the BNDES' portfolio interviewed by CRIE's and BNDES' teams
- Paper and Cellulose Suzano
- IT service ERP TOTVS
- Biotech start up Genoa
- Aerospace EMBRAER



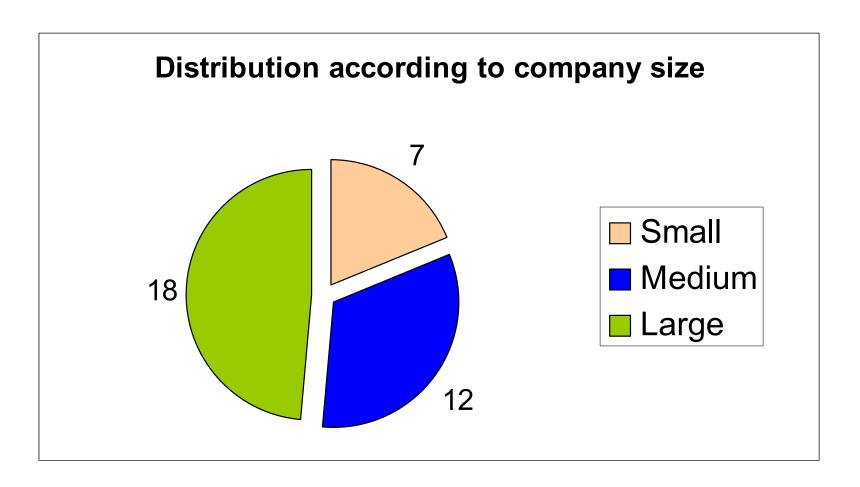


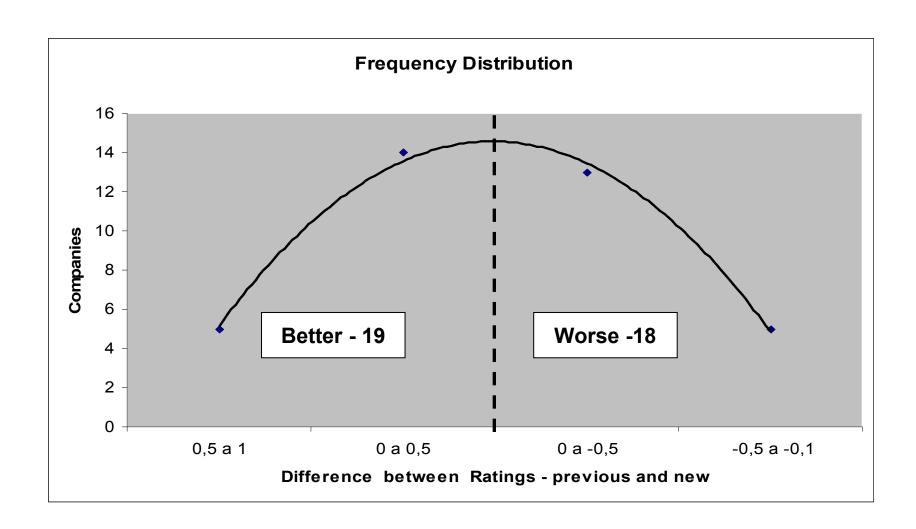




#### Validation 2

Interviews with 37 companies from the BNDES' portfolio





## The Intangible Capital Agenda Next Steps

- July 2008 Implementation
  - BNDES Rating intertwines intangible and classic financial indicators